

### **PRODUCT BROCHURE**

VOLTAGE CONVERTERS
POWER SUPPLIES
BATTERY CHARGERS
LOW VOLTAGE DISCONNECTS
USB CHARGERS

www.alfatronix.com



#### INTRODUCTION

Welcome to our latest Alfatronix Catalogue featuring all products in the portfolio. Here you will be able to find all the information you need on DC-DC converters, mains power supplies and desktops as well as PowerTector LVD battery protectors and battery chargers.

Prominent in this year's catalogue is also our brand new range of USB mobile phone and tablet chargers. These are usually installed on buses and coaches and allow passengers to charge their mobile phones and tablets as they travel. They are suitable for both 12V and 24V systems and charge at 5Vdc, thus negating the need for mains inverters in most circumstances. Over the coming months and years, you will see these increasingly installed in public transport throughout Europe.

Our DC-DC range is more extensive than ever and now offers converters from 36W to 600W and includes 24V-12V and 12V-24V configurations as well as an improved range of 12V-12V and 24V-24V stabilisers.

As well as our brick in the lead mains power supplies, our desktop range continues to be very popular and new radio configurations are added regularly, so please check for up to date information. Today, all popular radio transceivers are covered by the Alfatronix Desktop or "wedge," range, as they have become popularly known in the market.

All products are manufactured at our factory in Poole, England and are available for fast despatch, usually within a day or two. We have distributors throughout Europe and beyond for fast delivery within your local area and our engineering team is always available to assist with any issues relating to application or installation. Here at Alfatronix, we make every effort to maintain the very highest of quality standards backed by a return to base lifetime guarantee.

Whether you are involved in the communications, automotive or marine markets, are specifying original fit components at OEM level or require power conversion as part of a system integration, we have a wide range of products to suit your needs.

Keith Reilly

Managing Director



**USB Chargers** 



Voltage Converters



**Power Supplies** 





### **CONTENTS**

PowerVerter and DD Series Selection Table	03
PowerVerter 24Vdc to 12Vdc Voltage Converters	04
Dual output 24Vdc to 12Vdc Voltage Converters	06
USB Chargers	30
DD Series and DDi Series Voltage Converters	10
DD Series 12V to 24V 'UP' Converters	12
Bespoke and Variant Options	14
OEM Options	15
ICi Series DC-DC Intelligent Battery Chargers	16
PowerTector Low Voltage Disconnect	18
AD Series Mains Power Supplies	20
AD Series Desktop Power Supplies	22
IC Series Intelligent Battery Chargers (AC-DC)	26
IP65 Ruggedised Converters	28
Alfatronix Mounting Methods	30



### POWERVERTER & DD SERIES SELECTION TABLE

The following table provides an overview of our DC-DC products. Simply choose the input/output voltage configurations on the left against the continuous power rating (expressed in Watts) across the top.

				,	WATT RATING			
		36W	72W	108/144W	168/216W	240/288W	400W	600W
	24V-12V	PV3s	PV6s	PV12s	PV18s	PV24s		PV50s
	NON-ISOLATED	3Amp	6Amp	12Amp	18Amp	24Amp		50Amp
	Converters	<b>*</b>	<b>*</b>	<b>*</b>	•	•		<b>*</b>
	24V-12V	PV3i	PV6i	PV12i	PV18i	PV24i		
	ISOLATED	3Amp	6Amp	12Amp	18Amp	24Amp		
	Converters	<b>*</b>	•	•	•	•		
	24V-12V	PV3s-A	PV6s-A	PV12s-A				
	Dual OutputSwitched	3Amp	6Amp	12Amp				
	NON-ISOLATED	<b>*</b>	•	•				
5	12V-24V		DD12-24 072	DD12-24 108	DD12-24 168	DD12-24 240	DD12-24 400	DD12-24 600
F F	NON-ISOLATED		3Amp	4.5Amp	7Amp	10Amp	17Amp	25Amp
OUTPUT	Converters		<b>*</b>	•	•	•	•	•
త	12V-12V	DDi12-12 036	DDi12-12 072	DDi12-12 108	DDi12-12 168			
2	ISOLATED	3Amp	6Amp	9Amp	14Amp			
INPUT	Converters	•	•	•	•			
	24V-24V	DDi24-24 036	DDi24-24 072	DDi24-24 108	DDi24-24 168	DDi24-24 240		
	ISOLATED	1.5Amp	3Amp	4.5Amp	7Amp	10Amp		
	Converters	<b>*</b>	•	•	•	•		
	48V-12V		DD48-12 072	DD48-12 108		DD48-12 240		
	NON-ISOLATED		6Amp	9Amp		20 Amp		
	Converters		<b>♦</b>	•		<b>•</b>		
	48V-12V	DDi48-12 036	DDi48-12 072	DDi48-12 108				
	ISOLATED	3Amp	6Amp	9Amp				
	Converters	•	•	<b>*</b>				

Denotes non-isolated common earth products.

Denotes isolated products. These provide isolation betwen input and output and are often used for marine applications or for petrochemical applications to prevent sparking. They can also help to reduce the effects of EMC interference. They can always be used in place of non-isolated products but not vice versa.

• Denotes product is also available in IP65 versions. Please add the suffix **-RU** to the part number when ordering.

Many products have an intermittent current rating, so occasional short periods above the continuous ratings are permissable. Intermittent ratings are normally 25% above the continuous ratings, though often greater on smaller units. Permissable max usage cycle is 2 minutes, followed by 8 minutes rest.

In addition to the standard products tabled, a number of wide input products are also available. These are configured to operate from both 12V and 24V systems. For further information, please see page 14: Bespoke and Variant Options.

Output voltages are generally set to typify normal battery output voltages as follows: 12V nominal = 13.6V, 24V nominal = 27.2V, 48V nominal = 54.4V.

Most products are available with alternative output voltage options at extra cost, for example 12V instead of 13.6V.

Most products are IP53 as standard. Many products are also available as IP65 versions. Part numbers will have **-RU** suffix. *Please see data sheet for clarification.* 

#### 24VDC TO 12VDC VOLTAGE CONVERTERS

These products offer a convenient way to operate mass produced 12Vdc equipment such as cell phones, in car entertainment, professional communications, telematics equipment, refridgerators, televisions etc. from the 24Vdc mobile electrical systems found on diesel engined vehicles and vessels.

### A COMPREHENSIVE RANGE

There are 14 products in the range from 3A to 50A in isolated or common earth configurations. They have been optimised for high volume 24Vdc to 12Vdc applications such as on heavy goods vehicles, coaches, buses, forestry and agricultural vehicles, as well as commercial and leisure marine vehicles.

#### **TAMPER PROOF**

These units are IP53, so there are no ventilation holes to permit stray objects, dust or water droplets to enter the case, there are no external fuses to be tampered with. Fuses will only blow if there is a fault so there is no need to make them accessible.

#### **PRODUCT VARIANTS**

Many PowerVerters and DD Series products can be configured with alternative output voltages etc. for specialist applications. *Please call our sales team to discuss your requirements.* 



Galvanically isolated units are suitable for marine applications and come complete with the green tamperproof label for petrochemical applications.



ew PV50s 50Amn converted

### **FAST INSTALLATION**

All the units consume an off load current of less than 15mA, which is probably less than the self discharge current of the vehicle's battery. In most cases this can be ignored, speeding the installation by removing the need to fit a remote switch.

All products fit onto a "Click 'n' Fit" mounting clip which is fixed in three points allowing it to be mounted on uneven surfaces. It is easy to fit the clip into awkward places and then simply click the unit into position.

A fixing kit for din rail installation is also available (see page 30).

A green LED indicates when there is output from the converter. This gives reassurance to the installation engineer and speeds fault finding.



Many units in the PowerVerter range are also available as IP65 Versions. Please add the suffix -RU to the part number when orderin

# CHOOSE YOUR POWERVERTER PRODUCT

Part Number	Cont/Int Power	Nominal Voltage	Dimensions	Weight
PV3s	3A/6A non-isolated	24Vdc input, 12Vdc output	67 x 87 x 50mm	200g
PV6s	6A/10A non-isolated	24Vdc input, 12Vdc output	89 x 87 x 50mm	250g
PV12s	12A/18A non-isolated	24Vdc input, 12Vdc output	127 x 87 x 50mm	405g
PV18s	18A/22A non-isolated	24Vdc input, 12Vdc output	167 x 87 x 50mm	605g
PV24s	24A/30A non-isolated	24Vdc input, 12Vdc output	167 x 87 x 50mm	620g
*PV50s	50A/60A non-isolated	24Vdc input, 12Vdc output	283 x 125 x 74mm	1820g
PV3i	3A/6A isolated	24Vdc input, 12Vdc output	89 x 87 x 50mm	280g
PV6i	6A/10A isolated	24Vdc input, 12Vdc output	127 x 87 x 50mm	505g
PV12i	12A/18A isolated	24Vdc input, 12Vdc output	167 x 87 x 50mm	590g
PV18i	18A/22A isolated	24Vdc input, 12Vdc output	217 x 87 x 50mm	775g
PV24i	24A isolated	24Vdc input, 12Vdc output	217 x 87 x 50mm	785g
PV3s-A	3A/6A non-isolated	24Vdc-12Vdc dual output	67 x 87 x 50mm	200g
PV6s-A	6A/10A non-isolated	24Vdc-12Vdc dual output	89 x 87 x 50mm	250g
PV12s-A	12A/18A non-isolated	24Vdc-12Vdc dual output	123 x 87 x 50mm	425g

Input voltage range	17-32Vdc
Output voltage	13.6Vdc +15% -20% at extremes of temperature, load, input tolerance, etc.
Intermittent output power	As stated, taken for a maximum of 2 minutes followed by 8 minutes rest
Transient voltage protection	Meets ISO7637-2 International standard for 24Vdc commercial vehicles
Electrostatic voltage protection	Meets ISO10605, ISO14982, >8kV contact, 15kV discharge
Output noise	<50mV pk-pk at continuous load. Meets CISPR25.
Off load current (quiescent current)	<15mA
Power conversion efficiency	Typically: 90% for non-isolated units, 85% for isolated units, *95%
Isolation	>400Vrms between input, output and case, on isolated products only
Mean time between failures	>162 years (HRD4)
Operating temperature	-25°C to +30°C to meet this specification table
	+30°C to +80°C de rate linearly to OA
Storage temperature	-25°C to +100°C
Operating humidity	95% max., non-condensing
Casework	Anodised aluminium, glass filled polycarbonate, dust water and impact resistance to IP533
Connections	Four 6.3mm push-on flat blade connectors *(5 way Phoenix connector including enable on/off
	terminal and mating half)
Output indicator	Green LED adjacent to output terminals
Mounting method	Click 'n' fit mounting clip, fitted separately using three hole fixture (see page 30) * 4 hole cradle
Safe area protection: Over current	Limited by current sensing circuit
Over heat	Limited by temperature sensing circuit
Transients	Protected by filters and rugged component selection
Catastrophic protection	Protected by internal input and output fuses
Approvals	2014/30/EU The general EMC directive
	Regulation 10 The automotive directive
	93/68/EEC The CE marking directive
Designed to	EN50498, ISO 7637-2, ISO 11452-1, ISO 14892, EN12895, EN60945, EN55022, FCC15B.
Markings	CE and E marked

## PV-A RANGE DUAL OUTPUT CONVERTERS WITH SWITCHED OUTPUT

Some automotive equipment, such as In Car Entertainment (ICE) usually has two links to the vehicle's electrical system, one for security and one for switching the equipment on and off.

The security circuit senses when the equipment has been removed from the vehicle by having a permanent connection to the vehicle battery. The on/off function is controlled from the ignition switch so that when the ignition key is removed, the ICE equipment is turned off, preventing the battery from becoming discharged.

Also, some truck manufacturers run other 12V equipment, such as a cigar lighter socket from the same feed, while others prefer to leave it on.

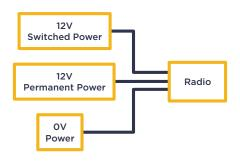


Alfatronix have developed three voltage converters, a 3Amp, 6Amp (continuous) and a 12A (continuous), which overcome these configuration problems. The Alfatronix converters mimic the 12V battery and 12V ignition function by providing two outputs, either of which can provide full power. One output is available whenever the 24V battery is connected. The other output is switched by the 24V ignition switch. Now the ICE equipment can be fitted to the 24V truck as simply as fitting it to a 12V car.

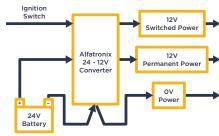
Of course, the Dual Output Range can be used for any application where a dual output is required or where a switched and permanent or memory connection must be retained.



### **TYPICAL APPLICATIONS**



### THE ALFATRONIX SOLUTION



# The PV12s-A is ideal for powering in car entertainment systems where a permanent memory circuit is required



# The PV3s-A is ideal for smaller applications where a switched and permanent circuit are both required.



### **CONNECTION SOLUTIONS**



SW	Con	Common	Con	SW
I/P	I/P	OV	O/P	O/P

PV12s-A Connections			
Pin No.	Colour	Description	
1	Red	+12Vdc Switched Output	
2	Yellow	+12Vdc Permanent Output	
3	White	OVdc Output	
4	Blue	OVdc Input	
5	Green	+24Vdc Input	
6	Brown	+24Vdc Ignition Switch Input	

# CHOOSE YOUR PV-A RANGE PRODUCT

Part Number	Cont/Int Power	Nominal Voltage	Dimensions	Weight
PV3s-A	3A/6A non-isolated	24Vdc input, 12Vdc output	67 x 87 x 50mm	200g
PV6s-A	6A/10A non-isolated	24Vdc input, 12Vdc output	89 x 87 x 50mm	250g
PV12s-A	12A/15A non-isolated	24Vdc input, 12Vdc output	126 x 87 x 50mm	455g

Input voltage range	17-32Vdc
Output voltage	13.6Vdc +15% -20% at extremes of temperature, load, input tolerance, etc.
Output power	As stated, from either output or combination of both. Intermittent ratings as stated, taken for a maximum of 2 minutes followed by 8 minutes rest.
Transient voltage protection	Meets ISO7637-2 International standard for 24Vdc commercial vehicles
Electrostatic voltage protection	Meets ISO10605, ISO14982, >8kV contact, 15kV discharge
Output noise	<50mV pk-pk (100mV on 24V units) at continuous load. Meets CISPR25 and VDE0879-3
Off load current (quiescent current)	<15mA
Power conversion efficiency	Typically: 90%
Mean time between failures	>162 years (HRD4)
Operating temperature	-25°C to +30°C to meet this specification table +30°C to +80°C de rate linearly to OA
Storage temperature	-25°C to +100°C
Operating humidity	95% max., non-condensing
Casework	Anodised aluminium, glass filled polycarbonate, dust water and impact resistance to IP533
Connections	Five 6.3mm push-on flat blade connectors 6-way 070 connector (PV12s-A)
Output indicator	Green LED adjacent to output terminals, None on PV12s-A
Mounting method	'Click 'n' fit mounting clip, fitted separately using three hole fixing
Safe area protection: Over current Over heat Transients Catastrophic protection	Limited by current sensing circuit Limited by temperature sensing circuit Protected by filters and rugged component selection Protected by internal input and output fuses
Approvals	2014/30/EU The general EMC directive Regulation 10 The automotive directive 93/68/EEC The CE marking directive
Markings	CE and E marked

### FOR MOBILES AND TABLETS - THE SAFE ALTERNATIVE FOR ON BOARD POWER

The widespread use of smartphones and computer tablets has created an increasing need for user accessible, on the move charging systems. The PowerVerter USB Chargers can be easily installed onto any vehicle and allow both drivers and passengers to readily access power to charge any device connected via a USB lead.

This type of system has the distinct advantage of largely negating the need for mains electricity on vehicles. The 5Volt DC power is much safer than mains, so installation is quick and simple. Passengers can access the charging facility directly and power their equipment simply through the USB charging lead which is supplied with all such products.

All versions in the range can be connected directly to both 12Vdc and 24Vdc systems without adjustment. The advanced electronic design will detect the charge status of the device and alter the charging process accordingly. This ensures that whatever device is connected, be it Apple, Android, iPad, phone or tablet, it will always be charged as fully as time and capacity allow.



#### THE RANGE

The PowerVerter USB range has been completely re-designed for 2016 to include a standard design that can be used in regular as well as slim-line installations. Aesthetically the design has been improved with a dark grey body and contrasting light grey ring as well as an attractive and more obvious LED indicator. This helps to draw attention to the unit and encourages use. Part numbers are: PVPro-S for a single output and PVPro-D for a double output.

The front fitting system has also been improved with a round bezel with tamperproof covering ring to hide the screws, yet still allow the unit to be replaced quickly and easily should this be required. Part numbers are: PVPro-SFf (single output) and PVPro-DFf (double output).

Electronically, the design now includes automatic short circuit detection, so in the event of tampering or compromise, the unit will automatically shut down, then re-start again once the fault has been removed.

A charger only version is also available for permanent, behind the scenes installations without customer interface. Part number is: PV-USB2. The range is completed with our 'Pod'. This is ideal for retrofit installations and is designed to fit underneath the seat in front. This system can also be bought as a

complete assembly including; PVPro USB charger, pod and 1.2m of fused cable. Please order part numbers; PVPro-S-Assy (single) and PVPro-D-Assy (double).

### COMMERCIAL INSTALLATIONS

The PowerVerter USB chargers offer an advanced design that effectively counteracts the voltage drop common when output currents vary as different devices charge at different rates. This avoids the common problem of the phone or tablet indicating it is charging when in fact very little current is being supplied. They also have an exceptionally low quiescent current of less that 2mA meaning that multiple devices can safely be installed throughout buses and coaches without materially discharging the battery.

They have been designed to meet the rigorous standards required for on board commercial vehicle applications including BS EN50498 and ISO 7637-2 and are both CE and E marked. The casings are made from V0 rated (self-extinguishing) high impact polycarbonate and the electronic assembly is predominantly by computer controlled SMT for maximum reliability.

All versions have a subtle blue LED light to highlight their location on the vehicle.

- 12Vdc and 24Vdc systems
- Up to 2.1A output (single) 3.0A (double) max 1.5A per socket
- Apple and Android compatible
- Dashboard, slim-line seat back or underseat pod configurations
- LED output indicator
- CE and E Marked



PowerVerter USB PVPro-S and PVPro-D single and double outputs



Slim design can be installed with as little as 20mm rear space available.



PVPro-DFf, front fitting version can be screwed in place from the front, then covered with attractive ring to avoid tampering



PV-USB2: Charger only, no interface For under-dash use.

#### **WARRANTY**

Like all products, the USB chargers are manufactured using rugged components to provide years of service in demanding commercial environments. Due to the limitations of public use, the guarantee on these products is limited to three years.

# CHOOSE YOUR USB Pro PRODUCT

Part Number	Description	Dimensions (mm)	Weight
PVPro-S	Single output 12/24-5V USB Charger 2.1A	Ø37 x 33; Hole Ø30	20g
PVPro-D	Double output 12/24-5V USB Charger 3.0A (1.5A per socket)	Ø37 x 33; Hole Ø30	24g
PVPro-SFf	Single output 12/24-5V USB 2.1A Front fitting	Ø47 x 33; Hole Ø30	23g
PVPro-DFf	Double output 12/24-5V USB Charger 3.0A Front fitting	Ø47 x 33; Hole Ø30	27g
PV-USB2	Single output charger only 12/24-5V USB 2.1A	113 x 24 x 15	17g
PV-USB-POD	Mounting pod for USB Chargers	Width 60; Height 52; Depth 80	55g
PV-USB-H1	Standard 1.2m wiring with inline 2A fuse	1 x Red 1.2m, 1 x Black 1.2m	50g

Input voltage range	9-32Vdc
Output voltage	5Vdc +/- 0.2V
Output Power	2.1A (single) 3.0A (double) - max 1.5A per socket
Application	Charges all USB devices including Apple and Android
Transient voltage protection	Meets ISO7637-2 International standard for 12/24V vehicles
Output noise	<50mV pk-pk
Off load current (quiescent current)	<1.7mA
Power conversion efficiency	90%
Operating temperature	-25°C to +50°C to meet this specification table
Storage temperature	-25°C to +100°C
Operating humidity	95% max., non-condensing
Casework	Black polycarbonate body
Connections	Input: 6.3mm push-in flat blade connectors Output: USB type A single socket/double socket - tested to 6000 mating cycles
Output indicator	Blue LED output indication
Mounting method	30mm diameter hole with or without bezel. USB2 for non through fitting applications.
Safe area protection: Over Current Over heat Overvoltage and Undervoltage Reverse Polarity Transients Catastrophic protection	Limited by current sensing circuit Limited by temperature sensing circuit Limited by sensing circuit Limited by sensing circuit Protected by filters and rugged component selection Internal fuse
Approvals	2014/30/EU The general EMC directive Regulation 10 The automotive directive 93/68/EEC The CE marking directive AES5, ECE R118.02 and UL 94: V-0
Designed to	EN50498, EN61373 and ISO 7637-2 To fully meet railway approval to EN50155 & EN50121-3-2 the PVPro is to be used in conjunction with a PV6i-R or PV12i-R
Markings	CE and E marked
IP Rating:	IP30

### 12V-12V, 24V-24V & 48V-12V CONVERTERS FOR A WIDE RANGE OF APPLICATIONS

The sensitivities of modern electronic equipment to variable input voltages, susceptibility to EMC interference and in some cases, the need to isolate the supply has made voltage stabilisation an important section of our product range. Start/Stop technology on motor vehicles has added to this problem. The DDi Series offers a wide range of 12V-12V and 24V-24V isolated products that ensure a stable and reliable voltage can be delivered to important equipment, even when the electrical system is under duress, such as during engine cranking. Units are available from 36-240W. The range now also offers 48V-12V units, suitable for the telecoms and forklift truck markets. For 12V-24V converters, see DD Series 'Up' Voltage Converters





### A COMPREHENSIVE PRODUCT RANGE

There are three products in the 12V-12V isolator range from 36W to 108W and a further four products in the 24V-24V range from 72W to 240W. There are also three 48V-12V products from 36W to 108W. All products use modern switchmode designs and are built using the same concepts and technologies as the successful PowerVerter range, which will of course meet your 24V-12V requirements.

#### **FAST INSTALLATION**

All the units consume an off load current of less than 15mA, which is probably less than the self discharge current of the vehicle's battery.

All the products fit onto a "Click 'n' fit" mounting clip which is fixed in three points allowing it to be mounted onto uneven surfaces. It is easy to fit the clip into awkward places, then simply click the unit into position.

The green LED indicates when there is output from the converter. This gives reassurance to the installation engineer and speeds fault finding.

#### PRODUCT CODING

The product code is developed as follows, taking the DDi 12-12 036 as an example:

DD	DC input and output
i	Denotes isolated converter
12-12	Nominal 12V input/output
036	36W capacity unit



12V-12V and 24V-24V units can provide a stable output voltage as well as providing galvanic isolation for a variety of applications



# CHOOSE YOUR DD SERIES PRODUCT

Part Number	Power	Nominal Voltage	Dimensions	Weight
DDi12-12 036	36W (3A) Isolated	12Vdc input, 12Vdc output	89 x 87 x 50mm	280g
DDi12-12 072	72W (6A) Isolated	12Vdc input, 12Vdc output	127 x 87 x 50mm	440g
DDi12-12 108	108W (9A) Isolated	12Vdc input, 12Vdc output	167 x 87 x 50mm	540g
DDi12-12 168	168W (14A) Isolated	12Vdc input, 12Vdc output	217 x 87 x 50mm	780g
DDi24-24 036	36W (1.5A) Isolated	24Vdc input, 24Vdc output	89 x 87 x 50mm	270g
DDi24-24 072	72W (3A) Isolated	24Vdc input, 24Vdc output	127 x 87 x 50mm	440g
DDi24-24 108	108W (4.5A) Isolated	24Vdc input, 24Vdc output	167 x 87 x 50mm	540g
DDi24-24 168	168W (7A) Isolated	24Vdc input, 24Vdc output	217 x 87 x 50mm	780g
DDi24-24 240	240W (10A) Isolated	24Vdc input, 24Vdc output	217 x 87 x 50mm	870g
DD48-12 072	72W (6A) Non-Isolated	48Vdc input, 12Vdc output	89 x 87 x 50mm	270g
DD48-12 108	108W (9A) Non-Isolated	48Vdc input, 12Vdc output	127 x 87 x 50mm	370g
DD48-12 240	240W (20A) Non-Isolated	48Vdc input, 12Vdc output	217 x 87 x 50mm	770g
DDi48-12 036	36W (3A) Isolated	48Vdc input, 12Vdc output	89 x 87 x 50mm	290g
DDi48-12 072	72W (6A) Isolated	48Vdc input, 12Vdc output	127 x 87 x 50mm	405g
DDi48-12 108	108W (9A) Isolated	48Vdc input, 12Vdc output	167 x 87 x 50mm	560g

Other input and output voltage configurations are available as special orders, please ask our sales team.

For DIN Rail Mounting - see page 30.

Input voltage range	12Vdc, 24Vdc +/- 30%, 48Vdc -30% +25%
Output voltage	13.6Vdc or 27.2Vdc +15% -20% at extremes of temperature, load, input tolerance etc
Intermittent output power	Continuous rating +25% taken for a maximum of 2 minutes followed by 8 minutes rest
Transient voltage protection	Meets ISO7637-2 International standard for 24Vdc commercial vehicles
Electrostatic voltage protection	Meets ISO10605, ISO14982, >8kV contact, 15kV discharge
Output noise	<50mV pk-pk (100mV on 24V units) at continuous load. Meets CISPR25.
Off load current (quiescent current)	<15mA (<25mA, 168W + 240W versions)
Power conversion efficiency	Typically: 90% for non-isolated units, 85% for isolated units
Isolation	>400Vrms between input, output and case, on isolated products only
Mean time between failures	>162 years (HRD4)
Operating temperature	-25°C to +30°C to meet this specification table +30°C to +80°C de rate linearly to OA
Storage temperature	-25°C to +100°C
Operating humidity	95% max., non-condensing
Casework	Anodised aluminium, glass filled polycarbonate, dust water and impact resistance to IP533
Connections	Four 6.3mm push-on flat blade connectors
Output indicator	Green LED adjacent to output terminals
Mounting method	Click 'n' fit mounting clip, fitted separately using three hole fixture
Safe area protection: Over current Over heat Transients Catastrophic failure	Limited by current sensing circuit Limited by temperature sensing circuit Protected by filters and rugged component selection Protected by internal input and output fuses
Approvals	2014/30/EU The general EMC directive Regulation 10 The automotive directive 93/68/EEC The CE marking directive
Designed to	EN50498, ISO 7637-2.
Markings	CE and E (e) marked

### 12V-24V "UP" CONVERTERS FOR A WIDE RANGE OF APPLICATIONS

If you need to fit 24V equipment onto a 12V electrical system, then an "up" converter from the DD Series offers a fast and easy way to configure your system. Now with a range from 72W (3A output) to 600W (25A output), these products offer state of the art designs for fast installation and long term reliable operation. Typical applications include the installation of 24V equipment on 12V vehicles and installation of specialist equipment requiring higher operating voltages.



# 400W AND 600W 12-24V UNITS

The latest addition to the range includes two high current (17 and 25 Amps output) units. These use state of the art designs with efficiency up to 93% and practically all components are mounted using computer controlled surface mount technology (SMT). The result is a robust product with low component mass. The mechanical aspects include a brand new casing profile designed for maximum heat dissipation as well as a new design of our highly successful mounting cradle that allows the unit to be fully wired before being "clicked" into place. This provides for a faster installation time with mechanics capable of withstanding long term vibration with no risk of screws falling out.

#### **CASING FORMATS**

12V-24V converters are available in two casing formats. Units from 72-240W use the standard Alfatronix aluminium casings with polycarbonate endcaps and three point mounting cradle. The larger 400W and 600W units occupy a larger heatsink casing and utilise the heavy duty Phoenix connector. Installation is by way of the larger four point 'I' shaped mounting cradle.

### ALSO AVAILABLE IN IP65 FORMAT

The DD Series 12-24V products are available in either standard IP53 format (like most Alfatronix converters) or the ruggedised IP65 versions. Just add -RU to the part number. These are suitable where the installation is in a particularly hostile environment and subject to increased water and dirt exposure.

#### PRODUCT CODING

The product code is derived as follows, taking the DD 12-24 072-RU as an example:

DD	DC input and output	
12-24	Denotes 12V input, 24V output	
072	Denotes wattage	
-RU	Denotes IP65 version	

# CHOOSE YOUR DD SERIES PRODUCT

Part Number	Power	Nominal Voltage	Dimensions	Weight
DD12-24 072	72W (3A) Non-Isolated	12Vdc input, 24Vdc output	89 x 87 x 50mm	300g
DD12-24 168	168W (7A) Non-Isolated	12Vdc input, 24Vdc output	167 x 87 x 50mm	640g
DD12-24 240	240W (10A) Non-Isolated	12Vdc input, 24Vdc output	217 x 87 x 50mm	800g
DD12-24 400	400W (16A) Non-Isolated	12Vdc input, 24Vdc output	233 x 125 x 74mm	1510g
DD12-24 600	600W (25A) Non-Isolated	12Vdc input, 24Vdc output	283 x 125 x 74mm	1800g
Other output voltage configurations are available as special orders, please ask our sales team				

Output voltage  27.2Vdc +/-5% at extremes of temperature, load, input tolerance etc  Continuous current rating  3A - 25A depending on model  Intermittent rating  Continuous rating +20%, taken for a maximum of 2 minutes followed by 8 minutes rest  Transient voltage protection  Meets ISO10605  Output noise  cloomy pk-pk at continuous load  off load current (quiescent current)  Power conversion efficiency  Operating temperature  -25°C to +30°C to meet this specification table +30°C to +80°C de rate linearly to OA  Storage temperature  Operating humidity  Casework  Anodised aluminium, glass-filled polycarbonate, dust, water and impact resistance to IP53.  Ruggedised versions also available to IP65.  Connections  Four 6.3mm push on flat blade connectors (72W - 240W) Five terminal connector with screw tightening with mating half supplied (400W and 600W units)  Output Indicator  Mounting method  Case a protection:  Over current Over heat  Transients Imput/Output over voltage protection Catastrophic failure  Approvals  ENSO498, ISO 7637-2  ENSO498, ISO 7637-2  ENSO498, ISO 7637-2	Input voltage range	12Vdc +/- 30%
Continuous current rating  3A - 25A depending on model  Intermittent rating  Continuous rating +20%, taken for a maximum of 2 minutes followed by 8 minutes rest  Meets ISO7637-2 International standard for 12V and 24Vdc commercial vehicles  Electrostatic voltage protection  Meets ISO10605  Output noise  <100mV pk-pk at continuous load  <20mA (400W and 600W enable off), less than 100mA (72 - 240W units)  Power conversion efficiency  Typically 93%  Operating temperature  -25°C to +30°C to meet this specification table +30°C to +80°C de rate linearly to 0A  Storage temperature  Operating humidity  95% max., non-condensing  Casework  Anodised aluminium, glass-filled polycarbonate, dust, water and impact resistance to IP53.  Ruggedised versions also available to IP65.  Connections  Four 6.3mm push on flat blade connectors (72W - 240W) Five terminal connector with screw tightening with mating half supplied (400W and 600W units)  Output indicator  Green LED adjacent to output terminals  *Click 'n' fit" mounting clip, fitted separately using 3 hole fixing (4 hole on 400W and 600W)  Limited by current sensing circuit Protected by filters and rugged component selection  Controlled by internal circuitry Protected by internal input and output fuses  Approvals  ENSO498, ISO 7637-2  ENSO498, ISO 7637-2		
Continuous rating +20%, taken for a maximum of 2 minutes followed by 8 minutes rest  Transient voltage protection  Meets ISO7637-2 International standard for 12V and 24Vdc commercial vehicles  Electrostatic voltage protection  Meets ISO10605  Output noise  <100mV pk-pk at continuous load Off load current (quiescent current) 20mA (400W and 600W enable off), less than 100mA (72 - 240W units) Power conversion efficiency Typically 93% Operating temperature -25°C to +30°C to meet this specification table +30°C to +80°C de rate linearly to 0A Storage temperature -25°C to +70°C Operating hunidity 95% max., non-condensing Anodised aluminium, glass-filled polycarbonate, dust, water and impact resistance to IP53. Ruggedised versions also available to IP65. Connections Four 6.3mm push on flat blade connectors (72W - 240W) Five terminal connector with screw tightening with mating half supplied (400W and 600W units) Output indicator Green LED adjacent to output terminals Mounting method "Click in fit" mounting clip, fitted separately using 3 hole fixing (4 hole on 400W and 600W) Safe area protection: Over current Over heat Transients Transients Input/Output over voltage protection Catastrophic failure Approvals 2014/30/EU The general EMC directive Regulation 10 The automotive directive Regulation 10 The automotive directive Regulation 10 The automotive directive 93/68/EEC The CE marking directive EINS0498, ISO 7637-2	<u> </u>	
Transient voltage protection  Meets ISO7637-2 International standard for 12V and 24Vdc commercial vehicles  Electrostatic voltage protection  Meets ISO10605  Output noise <a href="#">All Commonstration</a> Meets ISO10605  Output noise <a href="#">All Commonstration</a> Meets ISO10605  All Commonstration  **Commonstration  **Com		<u> </u>
Electrostatic voltage protection  Meets ISO10605  Output noise  <100mV pk-pk at continuous load <20mA (400W and 600W enable off), less than 100mA (72 - 240W units) Power conversion efficiency Typically 93% Operating temperature -25°C to +30°C to meet this specification table +30°C to e180°C de rate linearly to 0A Storage temperature -25°C to +70°C Operating humidity 95% max., non-condensing Anodised aluminium, glass-filled polycarbonate, dust, water and impact resistance to IP53. Ruggedised versions also available to IP65. Connections Four 6.3mm push on flat blade connectors (72W - 240W) Five terminal connector with screw tightening with mating half supplied (400W and 600W units) Output indicator Green LED adjacent to output terminals *Click 'n' fit' mounting clip, fitted separately using 3 hole fixing (4 hole on 400W and 600W) Safe area protection: Over current Over heat Transients Over heat Transients Input/Output over voltage protection Controlled by internal circuitry Protected by filters and rugged component selection Controlled by internal circuitry Protected by linternal circuitry Protected by linternal input and output fuses Approvals END4/30/EU The general EMC directive Regulation 10 The automotive directive Response	Intermittent rating	Continuous rating +20%, taken for a maximum of 2 minutes followed by 8 minutes rest
Output noise  < <100mV pk-pk at continuous load Off load current (quiescent current) < <20mA (400W and 600W enable off), less than 100mA (72 - 240W units) Power conversion efficiency Typically 93% Operating temperature -25°C to +30°C to meet this specification table +30°C to +80°C de rate linearly to 0A Storage temperature -25°C to +70°C Operating humidity 95% max., non-condensing Casework Anodised aluminium, glass-filled polycarbonate, dust, water and impact resistance to IP53. Ruggedised versions also available to IP65. Connections Four 6.3mm push on flat blade connectors (72W - 240W) Five terminal connector with screw tightening with mating half supplied (400W and 600W units) Output indicator Green LED adjacent to output terminals Mounting method "Click 'n' fit" mounting clip, fitted separately using 3 hole fixing (4 hole on 400W and 600W) Safe area protection: Over current Over heat Transients Input/Output over voltage protections Catastrophic failure Approvals 2014/30/EU The general EMC directive Regulation 10 The automotive directive Regulation 10 The automotive directive Regulation 10 The automotive directive 93/68/EEC The CE marking directive ENSO498, ISO 7637-2	Transient voltage protection	Meets ISO7637-2 International standard for 12V and 24Vdc commercial vehicles
Off load current (quiescent current)  <20mA (400W and 600W enable off), less than 100mA (72 - 240W units) Power conversion efficiency Typically 93% Operating temperature -25°C to +30°C to meet this specification table +30°C to +80°C de rate linearly to 0A Storage temperature -25°C to +70°C Operating humidity 95% max., non-condensing Anodised aluminium, glass-filled polycarbonate, dust, water and impact resistance to IP53. Ruggedised versions also available to IP65. Connections Four 6.3mm push on flat blade connectors (72W - 240W) Five terminal connector with screw tightening with mating half supplied (400W and 600W units) Output indicator Green LED adjacent to output terminals "Click 'n' fit" mounting clip, fitted separately using 3 hole fixing (4 hole on 400W and 600W) Safe area protection: Over current Over heat Transients Input/Output over voltage protection Controlled by internal circuitry Protected by internal	Electrostatic voltage protection	Meets ISO10605
Power conversion efficiency  Operating temperature  -25°C to +30°C to meet this specification table +30°C to +80°C de rate linearly to OA  Storage temperature  -25°C to +70°C  Operating humidity  95% max., non-condensing  Anodised aluminium, glass-filled polycarbonate, dust, water and impact resistance to IP53. Ruggedised versions also available to IP65.  Connections  Four 6.3mm push on flat blade connectors (72W - 240W) Five terminal connector with screw tightening with mating half supplied (400W and 600W units)  Output indicator  Green LED adjacent to output terminals  **Click 'n' fit' mounting clip, fitted separately using 3 hole fixing (4 hole on 400W and 600W)  Safe area protection: Over current Over heat Transients Input/Output over voltage protection Catastrophic failure  Approvals  2014/30/EU The general EMC directive Regulation 10 The automotive directive 93/68/EEC The CE marking directive  ENS0498, ISO 7637-2	Output noise	<100mV pk-pk at continuous load
Operating temperature  -25°C to +30°C to meet this specification table +30°C to +80°C de rate linearly to 0A  Storage temperature  -25°C to +70°C  Operating humidity  95% max., non-condensing  Anodised aluminium, glass-filled polycarbonate, dust, water and impact resistance to IP53. Ruggedised versions also available to IP65.  Connections  Four 6.3mm push on flat blade connectors (72W – 240W) Five terminal connector with screw tightening with mating half supplied (400W and 600W units)  Output indicator  Green LED adjacent to output terminals  "Click 'n' fit" mounting clip, fitted separately using 3 hole fixing (4 hole on 400W and 600W)  Safe area protection: Over current Over heat Transients Input/Output over voltage protection Catastrophic failure  Approvals  Approvals  Designed to  ENSO498, ISO 7637-2	Off load current (quiescent current)	<20mA (400W and 600W enable off), less than 100mA (72 - 240W units)
#30°C to +80°C de rate linearly to OA  25°C to +70°C  Operating humidity  95% max., non-condensing  Anodised aluminium, glass-filled polycarbonate, dust, water and impact resistance to IP53. Ruggedised versions also available to IP65.  Connections  Four 6.3mm push on flat blade connectors (72W - 240W) Five terminal connector with screw tightening with mating half supplied (400W and 600W units)  Output indicator  Green LED adjacent to output terminals  Mounting method  "Click 'n' fit" mounting clip, fitted separately using 3 hole fixing (4 hole on 400W and 600W)  Limited by current sensing circuit Limited by temperature sensing circuit Limited by temperature sensing circuit Protected by filters and rugged component selection Controlled by internal circuitry Protected by internal input and output fuses  Approvals  2014/30/EU The general EMC directive Regulation 10 The automotive directive 93/68/EEC The CE marking directive  EN50498, ISO 7637-2	Power conversion efficiency	Typically 93%
Operating humidity  95% max., non-condensing  Anodised aluminium, glass-filled polycarbonate, dust, water and impact resistance to IP53. Ruggedised versions also available to IP65.  Connections  Four 6.3mm push on flat blade connectors (72W - 240W) Five terminal connector with screw tightening with mating half supplied (400W and 600W units)  Output indicator  Green LED adjacent to output terminals  "Click 'n' fit" mounting clip, fitted separately using 3 hole fixing (4 hole on 400W and 600W)  Safe area protection: Over current Over heat Transients Input/Output over voltage protection Catastrophic failure  Approvals  Approvals  Designed to  EN50498, ISO 7637-2	Operating temperature	·
Anodised aluminium, glass-filled polycarbonate, dust, water and impact resistance to IP53. Ruggedised versions also available to IP65.  Connections  Four 6.3mm push on flat blade connectors (72W - 240W) Five terminal connector with screw tightening with mating half supplied (400W and 600W units)  Output indicator  Green LED adjacent to output terminals  "Click 'n' fit" mounting clip, fitted separately using 3 hole fixing (4 hole on 400W and 600W)  Safe area protection: Over current Over heat Transients Input/Output over voltage protection Catastrophic failure  Approvals  Oethod  Oeth	Storage temperature	-25°C to +70°C
Ruggedised versions also available to IP65.  Connections  Four 6.3mm push on flat blade connectors (72W - 240W) Five terminal connector with screw tightening with mating half supplied (400W and 600W units)  Output indicator  Green LED adjacent to output terminals  "Click 'n' fit" mounting clip, fitted separately using 3 hole fixing (4 hole on 400W and 600W)  Limited by current sensing circuit Limited by temperature sensing circuit Protected by filters and rugged component selection Controlled by internal circuitry Protected by internal input and output fuses  Approvals  2014/30/EU The general EMC directive Regulation 10 The automotive directive 93/68/EEC The CE marking directive  EN50498, ISO 7637-2	Operating humidity	95% max., non-condensing
Five terminal connector with screw tightening with mating half supplied (400W and 600W units)  Output indicator  Green LED adjacent to output terminals  "Click 'n' fit" mounting clip, fitted separately using 3 hole fixing (4 hole on 400W and 600W)  Safe area protection: Over current Over heat Transients Input/Output over voltage protection Catastrophic failure  Approvals  2014/30/EU The general EMC directive Regulation 10 The automotive directive 93/68/EEC The CE marking directive  EN50498, ISO 7637-2	Casework	
## Click 'n' fit" mounting clip, fitted separately using 3 hole fixing (4 hole on 400W and 600W)  ## Safe area protection: Over current Over heat Transients   Input/Output over voltage protection Catastrophic failure	Connections	· · · · · · · · · · · · · · · · · · ·
Safe area protection: Over current Over heat Transients Input/Output over voltage protection Catastrophic failure  Approvals  Designed to  Limited by current sensing circuit Limited by temperature sensing circuit Protected by filters and rugged component selection Controlled by internal circuitry Protected by internal input and output fuses  2014/30/EU The general EMC directive Regulation 10 The automotive directive 93/68/EEC The CE marking directive  EN50498, ISO 7637-2	Output indicator	Green LED adjacent to output terminals
Over heat Transients Input/Output over voltage protection Catastrophic failure  Approvals  Designed to  Over heat Transients Limited by temperature sensing circuit Protected by filters and rugged component selection Controlled by internal circuitry Protected by internal circuitry Protected by internal input and output fuses  2014/30/EU The general EMC directive Regulation 10 The automotive directive 93/68/EEC The CE marking directive  EN50498, ISO 7637-2	Mounting method	"Click 'n' fit" mounting clip, fitted separately using 3 hole fixing (4 hole on 400W and 600W)
Regulation 10 The automotive directive 93/68/EEC The CE marking directive  Designed to  EN50498, ISO 7637-2	Over heat Transients Input/Output over voltage protection	Limited by temperature sensing circuit Protected by filters and rugged component selection Controlled by internal circuitry
	Approvals	Regulation 10 The automotive directive
Markings CE and E/e marked	Designed to	EN50498, ISO 7637-2
	Markings	CE and E/e marked

### FROM 9V TO 110V DC INPUT WITH A RANGE OF OUTPUTS TO SUIT YOUR NEEDS

From our comprehensive range of DC-DC converters, we can design bespoke solutions to your power needs. Input voltages from 9Vdc - 110Vdc are available with output voltages set to suit your needs. Products can also be upgraded, for example, to higher IP ratings or for high temperature performance. With specialist engineering skills in Switchmode DC-DC power conversion, we can undertake complete bespoke design projects to suit your requirements.



- A variety of mounting methods are available including the Alfatronix Click 'n' Fit system.
- Like all Alfatronix products, the variant units are covered by our No Quibble Lifetime Warranty.



- Wide input (11V-32V) unit with 10V output to power GPS systems on waste disposal trucks.
- Wide input (9V-32V) unit with 9V output to power thermal printers.
- Wide input (9V-32V) unit with 5V output for data logging systems on buses.
- Wide input (9V-32V) unit for motorway information signs.







### **OEM OPTIONS**

### **DC-DC VOLTAGE CONVERTERS**

For annual volumes of over 10,000 units, Alfatronix can offer a bespoke design solution for OEM customers wishing to integrate DC-DC conversion into their vehicle electronics assembly. This enables the use of dedicated connectors and package dimensions to suit vehicle drawings and offers the opportunity to maximise performance within a given power conversion application.

Operating at the forefront of technology in DC-DC conversion, our engineers can offer advanced technological solutions with unparalleled reliability and performance. Features and benefits can be designed in line with dedicated needs to optimise benefits in assembly.

Some of the latest electronic designs can be assembled entirely using robotic Surface Mount Technology (SMT) providing excellent build repeatability. Quality is controlled entirely by process and the high capacity automated production equipment means assembly costs can be competitive against low cost off shore locations. Using these methods Alfatronix can maximise price to performance ratios while offering outstanding supply chain efficiency.

Please contact our sales team for more information.

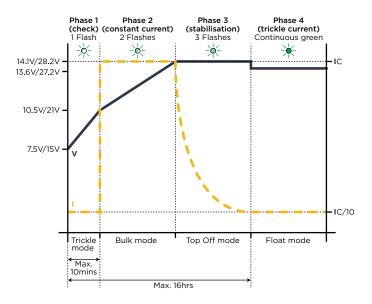


#### **DC-DC INTELLIGENT BATTERY CHARGERS**

While many applications can be supplied using a standard voltage converter or stabiliser, sometimes there can be a requirement to charge one DC battery from another in order to provide independent power. The Alfatronix range of DC-DC chargers are based on the very successful PowerVerter range but configured to offer a four stage charging program that will ensure that batteries are charged to a maximum capacity providing long term reliable power.

These products come with many of the same safety and protection features as the PowerVerters, but are also additionally designed to detect faulty batteries and dead cells. They will also ensure that they will not operate unless the source battery is attached to a charging source such as a vehicle alternator or mains unit. In this way, you can ensure that the charger will not allow unintentional draining of the source battery.







#### **MANY KEY FEATURES**

These intelligent battery chargers operate a four stage charging cycle. The first stage monitors the battery to establish that the battery is in good condition before starting the three stage process. This feature is of key importance in ensuring that faulty batteries are not inadvertently charged causing overheating and potential system failure. The units are also reverse polarity protected and when re-connected correctly will operate normally without reset. The Alfatronix three point mounting cradle is also supplied for fast and easy installation.



- These intelligent DC-DC battery chargers offer a comprehensive 4 stage charging programme as well as protection against battery source drainage. A fifth terminal is also available to allow the unit to be installed as a float-mode charger if required as an alternative.
- All the battery chargers are galvanically isolated so can be used on any application including automotive, marine, petrochemical or off road applications.
- DC-DC chargers are suitable for providing auxiliary power on a wide variety of vehicles including fire, police and ambulance, as well as farming, forestry, commercial and leisure marine.

# CHOOSE YOUR BATTERY CHARGER

Part Number	Cont/Int Power	Input Voltage	Dimensions	Weight
ICi24-12 144	12A Isolated	24Vdc input, 12Vdc output (variable charge voltage)	167 x 87 x 50mm	600g
ICi24-24 144	6A Isolated	24Vdc input, 24Vdc output (variable charge voltage)	167 x 87 x 50mm	600g
ICi12-12 072 6A Isolated		12Vdc input, 12Vdc output (variable charge voltage)	167 x 87 x 50mm	600g
ICi12-24 072	3A Isolated	12Vdc input, 24Vdc output (variable charge voltage)	167 x 87 x 50mm	600g
	For AC-DC Battery Chargers, please see our IC Series AC-DC Intelligent Battery Chargers on page 26			

Input voltage range	24-32Vdc, 12-16Vdc. Configured to prevent depletion of source battery.		
Output voltage	12V or 24V nominal through the intelligent battery charging curve. Please see charge graph for further information.		
Transient voltage protection	Meets ISO7637-2 International standard for 24Vdc commercial vehicles		
Electrostatic voltage protection	Meets ISO10605, >8kV contact, 15kV discharge		
Output noise	<50mV pk-pk (100mV on 24V units) at continuous load. Meets CISPR25.		
Off load current (quiescent current)	Typically <5mA. Unit will shut down when source battery is not being charged.		
Power conversion efficiency	Typically 85%		
Isolation	>400Vrms between input, output and case, on isolated products only		
Operating temperature	-25°C to +30°C to meet this specification table +30°C to +80°C de rate linearly to OA		
Storage temperature	-25°C to +100°C		
Operating humidity	95% max., non-condensing		
Casework	Anodised aluminium, glass-filled polycarbonate, dust, water and impact resistance to IP533		
Connections	Five 6.3mm push-on flat blade connectors		
Output indicator	Multicolour LED adjacent to output terminals indicating power and charging mode		
Mounting method	"Click 'n' fit" mounting clip, fitted separately using three hole fixing		
Safe area protection: Over current Over heat Transients Catastrophic failure	Limited by current sensing circuit Limited by temperature sensing circuit Protected by filters and rugged component selection Protected by internal input and output fuses		
Approvals	2014/30/EU The general EMC directive Regulation 10 The automotive directive 93/68/EEC The CE marking directive		
Designed to	EN50498, EN55022, ISO 7637-2, EN61204-3		
Markings	CE and E marked		

### **SOLID STATE BATTERY GUARDS**

The PowerTector Battery Guard is a solid state battery device that will monitor the source voltage and disconnect the equipment from the battery if the voltage falls below a pre-determined level. This can work to ensure that there is always sufficient voltage remaining in the battery to start a vehicle engine or ensure power is available for other critical applications. The total discharge of a lead acid battery can also cause damage to the cells significantly shortening the life of the battery. The PowerTector unit can also be set to disconnect equipment at a lower voltage that will still protect the battery from total discharge, while allowing for maximum battery usage. A timed version is also available which will disconnect automatically a set period after the ignition has been switched off.

- All PowerTectors from 40A upwards are mounted in a rugged die cast aluminium casing with glass filled polycarbonate cover providing terminal protection and insulation.
- Smaller units; 10A and 20A, are available in a lightweight, polycarbonate casing that can be simply fitted in the wiring, like an inline fuse without the need to drill the vehicle chassis.



### A WIDE RANGE OF FEATURES

There are six units in the range from 10A to 200A. The 10A and 20A unit offer a simple inline system, usually wired to a specific piece of equipment. These units do not require chassis mounting and simply connect and tie wrap neatly within the wiring system.

The 40A and 60A units are connected by M6 brass bolts, the 100A and 200A by M10 brass bolts and use a three point mounting system to avoid rocking or stress to the electronics when mounted on uneven surfaces. Heat is dissipated into our custom manufactured die cast casing and all units will operate at full power without additional heatsink dissipation.

### MANUAL SHUTDOWN FACILITY

From 40A upwards, the units have the facility to be manually shutdown either through the ignition or a dedicated switch. In addition, from 100A upwards the units can have an override switch fitted. This allows the units to be reactivated for four minutes to allow emergency actions to be performed.

### ALARM & DISCONNECT DELAY FEATURE

An alarm output is provided which, once the threshold has been reached for 10 seconds, will activate, sounding an alarm or other indicating device for a further 50 seconds prior to disconnection. This allows the operator to restart the engine or take other action to maintain continuous power. (alarm not provided)

#### TIMED VERSIONS

In addition to the standard PowerTectors, the PT-T versions offer a timed facility. This will disconnect the output after a set time after the ignition has been turned off. If required, during this time period, the voltage can still be monitored and disconnected if it falls below a set level to protect the battery power and system. The unit will reactivate when the ignition has been turned on again and the battery voltage has reached 8.5Vdc (12V systems), 17Vdc (24V systems).

#### **FULLY PROGRAMMABLE**

All units in the range are supplied pre-programmed for a variety of scenarios offering higher or lower disconnect voltages and it is quick and simple to select the correct programme to suit your needs.



- Using the simple programming terminal, select the pre-set disconnect voltage according to your requirements.
- LED indicates operational status.
- Audible alarm and/or visual indicator can be installed in the dashboard or cockpit to alert operator of a potential problem.
- Switch terminal allows the unit to be operated via the ignition or a manual switch.
- The PowerTector battery guards offer excellent protection for communication and other mission critical applications

# CHOOSE YOUR POWERTECTOR PRODUCT

Part Number	Power	Input Voltage	Dimensions	Weight
PT10	10A continuous	9Vdc-32Vdc (Automatic Referencing)	155 x 30 x 15mm	45g
PT10-T	10A continuous	9Vdc-32Vdc (Auto Ref) Timed	155 x 30 x 15mm	45g
PT20	20A continuous	9Vdc-32Vdc (Automatic Referencing)	155 x 30 x 15mm	45g
PT20-T	20A continuous	9Vdc-32Vdc (Auto Ref) Timed	155 x 30 x 15mm	45g
PT40	40A continuous	9Vdc-32Vdc (Automatic Referencing)	76 x 78 x 33mm	155g
PT40-T	40A continuous	9Vdc-32Vdc (Auto Ref) Timed	76 x 78 x 33mm	155g
PT60	60A continuous	9Vdc-32Vdc (Automatic Referencing)	76 x 78 x 33mm	155g
PT60-T	60A continuous	9Vdc-32Vdc (Auto Ref) Timed	76 x 78 x 33mm	155g
PT100	100A continuous	9Vdc-32Vdc (Automatic Referencing)	124 x 97 x 51mm	530g
PT100-T	100A continuous	9Vdc-32Vdc (Auto Ref) Timed	124 x 97 x 51mm	530g
PT200	200A continuous	9Vdc-32Vdc (Automatic Referencing)	124 x 97 x 51mm	530g
PT200-T	200A continuous	9Vdc-32Vdc (Auto Ref) Timed	124 x 97 x 51mm	530g

Input voltage range	9-32Vdc (Automatic Referencing)
Output voltage	Equal to input voltage when operating (maximum of 100mV drop across terminals)
Transient over current rating (% of continuous value)	110% for 10s 200% for 1s 300% for <0.5ms
	On over current shutdown there is a retry every 30s
Quiescent current when shutdown (while running)	Typ 2mA @ 13.6V, (PT40/60 Typ 4mA @ 13.6V), (PT100/200 Typ 6mA @ 13.6V)
Transient voltage protection	Meets ISO7637-2 International standard for 24V vehicles
Electrostatic voltage protection	Meets ISO10605, >8kV contact, 15kV discharge
Operating temperature	-25°C to +60°C to meet this specification table
Storage temperature	-25°C to +100°C
Ingress protection	IP65
Casework	Silver anodised aluminium, glass filled polycarbonate
Connections	PT10/20 Insulated 6.3mm push-on flat blade connectors PT40/60 M6 ring tongues PT100/200 M10 ring tongues 6.3mm push-in flat blade connectors for earth, switch, override and alarm Programming lead with 2.8mm blade connector provided
Output indicator	Green LED for programming and output indication
Mounting method	PT10/20 tie wrap to wiring (supplied) PT40/60/100/200 3off half inch No8 pozi pan head screws (supplied)
Safe area protection: Over current Over heat Transients Catastrophic protection	Limited by current sensing circuit Limited by temperature sensing circuit Protected by filters and rugged component selection Set by external input fuse (set by application demands) and ground line fuse max 1A
Approvals	2014/30/EU The general EMC directive Regulation 10 The automotive directive 93/68/EEC The CE marking directive AES5
Designed to	EN50498, ISO 7637-2
Markings	CE and E marked

### MAINS POWER SUPPLIES IN 12V, 24V & 48V CONFIGURATIONS

The AD Series units may be used to supply mobile radios and other appliances from AC mains used in offices, portable site cabins, communication cabins, telephone exchanges, remote antennae sites, ships, oil rigs etc. The units will accept either European 230Vac or US 115Vac inputs and are available as standard in 12V, 24V and 48V output configurations. Input is via a standard IEC-320 C13/14 power cord with UK, European or US mains plugs - please state your requirement.





#### **FAST INSTALLATION**

There's nothing worse than a power supply lying around on the floor. The T-shaped mounting clip, common to many Alfatronix products, allows the power supplies to be installed quickly and simply in many out of the way locations, such as underneath desks or on walls. The 3 point 'T' clip can be fitted securely, even on uneven surfaces, quickly and simply, and then the power supply simply 'clips' in place.

## BATTERY CHARGING REQUIRED?

A fixed voltage battery charging facility is also available with the supplementary loom; P/N AD BB loom. For dedicated battery charging units, please check out our IC Series Intelligent Battery Chargers (page 26).

### FULL CIRCUIT PROTECTION

The AD Series supplies have transient, overload and overheat protection for reliable operation even in the toughest environments.

#### RUGGED AND COMPACT

These units, often referred to as 'brick in the lead' supplies are housed in a rugged, corrosion resistant anodised aluminium extrusion. The low mass surface mount technology components offer excellent resistance to shock and vibration, thus further increasing the reliability of these products.

A green LED indicates when there is output from the converter. This gives reassurance to the installation engineer and speeds fault finding.

### DESKTOP VERSIONS ALSO AVAILABLE

While the brick power supplies offer a versatile solution, if you are powering a mobile radio, try our *Desktop Versions* (page 22). These are configured to attach to the radio forming one dedicated unit and are available for a variety of radios including Motorola, Hytera, Tait, Kenwood, Icom, Maxon and Vertex.

#### PRODUCT CODING

The product code is derived as follows, taking the AD 115/230-12 108 as an example:

AD	AC input and DC output	
115/230	Denotes auto select US or European AC input voltag	
-12	Nominal 12Vdc output	
108	108W capacity unit	

# CHOOSE YOUR AD SERIES PRODUCT

		Output Voltage				
	12Vdc	24Vdc	48Vdc	Power	Dimensions	Weight
10	AD 115/230- <b>12</b> 036	AD 115/230 <b>-24</b> 036	AD 115/230 <b>-48</b> 036	36W	174 x 87 x 62mm	675g
Codes	AD 115/230- <b>12</b> 072	AD 115/230 <b>-24</b> 072	AD 115/230 <b>-48</b> 072	72W	174 x 87 x 62mm	675g
	AD 115/230- <b>12</b> 108	AD 115/230 <b>-24</b> 108	AD 115/230 <b>-48</b> 108	108W	174 x 87 x 62mm	675g
Product	AD 115/230- <b>12</b> 168	AD 115/230 <b>-24</b> 168	AD 115/230 <b>-48</b> 168	168W	225 x 87 x 62mm	900g
"	AD 115/230- <b>12</b> 240	AD 115/230 <b>-24</b> 240	AD 115/230 <b>-48</b> 240	240W	264 x 87 x 62mm	1150g
		Additional Loom	for battery charging - P/	N: AD BB Lo	om	

Input voltage range	Auto-Select, 85-135Vac and 170-265Vac, 47-440Hz
Output voltage options	13.6Vdc, 27.2Vdc or 54.4Vdc, as ordered. Worst case limits are +/- 4%
Output Noise	<50mV pk-pk at continuous load (100mV on 24V versions, 200mV on 48V versions)
Power Conversion Efficiency	Typically 83%
Isolation between input and case/output Isolation between casework to ground	1.5kVac/3.0kVac rms Connected directly to mains input ground
Normal operating temperature	-25°C to +30°C to meet this specification table +30°C to +70°C de rate linearly to 0A
Storage temperature	-25°C to +100°C
Max case temperature	70°C at full load with 25°C ambient
Operating humidity	95% max, non-condensing
Casework	Anodized aluminum, glass-filled polycarbonate
Connections: Input Output Ground	IEC-320 C14 socket, C13 terminated cordset 6.3mm push-on blade terminals 6.3mm push-on blade terminals, adjacent to input (additional external ground if required)
Output indicator	Green LED adjacent to output terminals
Mounting method	'Click 'n' fit' mounting clip or rubber feet. DIN rail clips available if required (see page 30).
Safe area protection: Over current Over heat Transients Catastrophic protection	Limited by current sensing circuit Limited by temperature sensing circuit Protected by filters and rugged component selection Protected by internal input and output fuses
Approvals	2014/30/EU The general EMC directive 2014/35/EU The low voltage directive 93/68/EEC The CE marking directive
Designed to	EN60950, EN55022, EN61204-3
Markings	CE

#### **DESKTOP POWER SUPPLIES**

The desktop power supplies, popularly called the "wedge" due to its distinctive, ergonomically friendly shape, offer a convenient way to convert 12Vdc mobile radio transceivers for use as desktop base stations. They will operate from AC supplies, either 115V or 230V without manual adjustment and output up to 108W (9Amps).















Radio Transceiver + Alfatronix Desktop Power Supply + Alfatronix Battery Back Un Box

#### **BATTERY BACK UP BOX**

The AD Series Desktop Power Supplies include a battery back up output as standard. This can be connected to maintain charge in a lead acid battery to supply power in the event of a mains failure. As a neat alternative to a loose battery, Alfatronix also supply a battery back up box, *P/N AD BBB*. This is designed to fit underneath the desktop supply and radio assembly and includes a 7Ah lead acid gel battery, presenting all three components as one tidy desktop assembly.

The battery back up box also includes a speaker (mounted on the front of the unit) for those wishing to use hands free radio operation.

### CAN'T FIND WHAT YOU'RE LOOKING FOR?

Alfatronix Desktop "wedge" power supplies are configured to suit a wide range of radio transceivers from many manufacturers – see list on Page 24. However, if you use a variety of radio

not listed, or cannot find a compatible unit, try our UNIVERSAL unit (P/N AD UN UNI). This uses a mechanical interlocking fixing system (3M "Dual Lock") to fix the transceiver securely to the power supply.

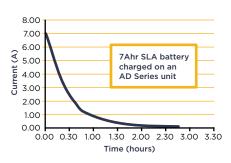
### **PRODUCT CODING**

The product codes are developed to be as intuitive as possible. Taking the Motorola AD MT CM as an example:

AD	AC input & DC output	
МТ	Denotes the radio manufacturer, in this case Motorola	
СМ	Denotes a popular radio compatible with this unit	

Please note: Like most part numbers, the CM fits a range of radios, not just the CM. See page 24 for a complete list.

## BATTERY CHARGING CURVE





## TECHNICAL DATA

Input voltage range	Auto-select, 85-135Vac and 170-265Vac, 50Hz/60Hz
Output voltage & current	13.6Vdc. Worst case limits are +/- 4% 108W (9A)
Output Noise	<50mV pk-pk at continuous load
Power Conversion Efficiency	Typically 83%
Isolation between input and case/output Isolation between casework to ground	1.5kVac/3.0kVac rms Connected directly to mains input ground
Normal operating temperature	-25°C to +30°C to meet this specification table +30°C to +70°C de rate linearly to OA
Storage temperature	-25°C to +100°C
Max case temperature	70°C at full load with 25°C ambient
Operating humidity	95% max, non-condensing
Casework	Anodized aluminum, glass-filled polycarbonate
Connections: Input Output Ground	IEC-320 C14 socket, C13 terminated cordset 6.3mm push-on blade terminals 6.3mm push-on blade terminals, adjacent to output (additional external ground if required)
Output indicator	Green LED mains output on Orange LED battery back up mode
Mounting method	By rubber feet on base and direct attachment to radio above.
Safe area protection: Over current Over heat Transients Catastrophic protection	Limited by current sensing circuit Limited by temperature sensing circuit Protected by filters and rugged component selection Protected by internal input and output fuses
Approvals	2014/30/EU The general EMC directive 2014/35/EU The low voltage directive 93/68/EEC The CE marking directive
Designed to	EN60950, EN55022, EN61204-3
Markings	CE

	Weights and Dimensions			
	Width	Depth	Height	Weight
AD UN UNI	168mm	125mm	58mm	800g
AD BBB	163mm	145mm	70mm	2810g
AD BBB NB	163mm	145mm	70mm	318g

Note: The general body of all wedges measure as above. The endplates protrude further to allow fixing to the radio.

Technical Note: AD BBB contains SLA Battery 12V 7Ahr, both AD BBB and AD BBB NB contain Speaker 8 OHM 3W  $\,$ 

### **FULL PRODUCT LIST**

Brand	Alfatronix Part Number	Model	Width (mm)	Height (mm)	Depth (mm)
Motorola	AD MT-3100/DM	MTM5400 Tetra	170	49	155
	3.00, 2	MTM800 Tetra	170	49	155
		PRO3100	177	56	176
		PRO5100	168	48	
		PRO7100 GM340	168 168	48 48	187
		GM340 GM640	168	48 48	187
		GM350	168	48	183
		GM360	168	48	183
		GM660	168	48	199
		GM380 DM 1400/DM 1600	168 169	48 44	199 134
		DM2600	169	44	134
		DM 3400/DM 3401	175	51	206
		DM 3600/DM 3601	175	51	206
		DM 4400/DM 4401	175	51	206
		DM 4600/DM 4601	175	51	206
Motorola	AD MT-CM	CM-140	169 169	44	118 118
		CM-160 CM-340	169	44 44	118
		CM-360	169	44	118
Kenwood	AD KW TK-762	TK-760	140	40	145
	7.5 7.52	TK-860	140	40	145
		TK-762	140	40	145
		TK-780	140	40	145
		TK-880 TK-980	140 140	40 40	145 145
		TK-980 TK-981	140	45	145
Kenwood	AD KW TK-7102H	NX-700/800	160	45	157
Renwood	AD KW TK /10211	TK-7302/8302	160	43	137
		TK-7180	160	45	157
		TK-7189E	160	45	157
		TK-8180	160	45	157
		TK-8189E TK-7360/8360	160 160	45 43	157 160
Manusa ad	A D 1//A/ TIZ 71CO				
Kenwood	AD KW TK-7160	TK-7160 TK-7162	160 160	43 43	107 107
		TK-8160	160	43	107
		TK-8162	160	43	107
		TK-7102	160	43	107
		TK-8102	160	43	107
Icom	AD IC IC-F310	IC-F310s	140	40	170
		IC-F410s	140 140	40 40	170 170
		IC-F310 IC-F410	140	40	170
		IC-F510	140	40	170
		IC-F610	140	40	170
		IC-F320s	140	40	170
		IC-F420s IC-F320	140 140	40 40	170 170
		IC-F320 IC-F420	140	40	170
		IC-F520	140	40	170
Icom	AD IC IC-F1700	IC-F1710	175	45	170
	<del></del>	IC-F2710	175	45	170
		IC-F1810	175	45	170
		IC-F2810	175	45	170
Icom	AD IC IC-F1010	IC-F1010	150	50	180
		IC-F2010 IC-F1020	150 150	50 50	180 180
		IC-F1020 IC-F2020	150	50	180
		IC-F1610	150	50	180
		IC-F2610	150	50	180
		IC-A110 Euro	150	50	180
Icom	AD IC IC-F110	IC-F110	150	40	117.5
		IC-F110S IC-F210	150	40	117.5 117.5
		IC-F210 IC-F210S	150 150	40 40	117.5
		IC-F5022	150	40	117.5
		IC-F6022	150	40	117.5
		IC-F121/IC-F121S	150	40	167.5
		IC-F221/ICF221S	150	40 40	167.5 167.5
		IC-F111/IC-F111S IC-F211/IC-F211S	150 150	40	167.5 167.5
			150	40	167.5
		IC-F5122			
		IC-F6122	150	40	167.5
		IC-F6122 IC-F5012	150	40	167.5
		IC-F6122 IC-F5012 IC-F6012	150 150	40 40	167.5 167.5
lcom	AD IC IC-F5062	IC-F6122 IC-F5012 IC-F6012 IC-F5062	150 150 160	40 40 45	167.5 167.5 150
		IC-F6122 IC-F5012 IC-F6012 IC-F5062 IC-F6062	150 150 160 160	40 40 45 45	167.5 167.5 150 150
Icom Tait	AD IC IC-F5062 AD TA-8000	IC-F6122 IC-F5012 IC-F6012 IC-F5062 IC-F6062 TM8105	150 150 160 160	40 40 45 45 50	167.5 167.5 150 150
		IC-F6122 IC-F5012 IC-F6012 IC-F5062 IC-F6062 TM8105 TM8110	150 150 160 160 160	40 40 45 45 50 50	167.5 167.5 150 150 175 175
		IC-F6122 IC-F5012 IC-F6012 IC-F5062 IC-F6062 TM8105 TM8110 TM8105	150 150 160 160 160 160	40 40 45 45 50 50 50	167.5 167.5 150 150 175 175
		IC-F6122 IC-F5012 IC-F5012 IC-F5062 IC-F6062 TM8105 TM8110 TM8105 TM8250	150 150 160 160 160 160 160	40 40 45 45 50 50 50 50	167.5 167.5 150 150 175 175 175 175
		IC-F6122 IC-F5012 IC-F6012 IC-F5062 IC-F6062 TM8105 TM8110 TM8105	150 150 160 160 160 160	40 40 45 45 50 50 50	167.5 167.5 150 150 175 175

Brand	Alfatronix Part Number	Model	Width (mm)	Height (mm)	Depth (mm)
Yaesu/Vertex	AD VS VX-2200	VX2200E/2100E	165	46	155
Yaesu/Vertex	AD VS VX-4500	VX-4500/4600	165	45	155
		EVX-5300/5400/5600	165	45	155
Yaesu/Vertex	AD VS FP-2500	VX-2000V	160	40	105
		VX-2000U	160	40	105
		FP-2500E	160	40	110
Yaesu/Vertex	AD VS VX-4104	VS-4104-0-50	165	43	155
		VX4100E	165	43	155
		VX4200E	165	43	155
Maxon	AD MX PM160	PM100	174	58	167
		PM160	174	58	167
Nokia EADS	AD NK EA-TMR880	TMR880	190	58	130
Nokia EADS	AD NK EA-TMR880i	TMR880i	182	60	125
		TMR880i remote head	190	72	36
Novel	AD NR-M400	NM-60-100	225	47	180
		NM-60-400	225	47	180
Hytera	AD HYT 600	TM 600	152	43	125
		TM 610	152	43	125
Hytera	AD HYT 785	MD 785	170	60	180
Hytera	AD HYT 680	MT 680	180	60	180
Hytera	AD HYT MD655	MD652/MD652G	165	46	140
		MD655/MD655G	165	46	140
Sepura	AD SP 8000	SBM800/SCM8000/SEM8000	177	60	184
Simoco	AD SIM SDM 700	SDM 700	170	60	120
Universal	AD UN UNI	Cleartone			
		Hytera TM 800			
		Simoco			
		Sepura			

The Alfatronix range of Desktop Power Supplies provide bespoke solutions for radios from a wide range of manufacturers. For any not listed the *AD UNI version* can be used with any radio.



#### INTELLIGENT BATTERY CHARGERS

The IC Series Intelligent Battery Chargers offer an ideal way of charging any type of lead acid battery safely and reliably. The rugged, fully protected unit (IP65) can be used in a variety of applications including on trucks, off road vehicles, boats, caravans and in depots and workshops.

### A WIDE RANGE OF PRODUCTS

There are four products in the range, all accepting the standard European 230Vac inputs. The products are available for charging either 12Vdc or 24Vdc systems. They use the latest manufacturing techniques and are cool running with high efficiency. Like the other products in our range, they use switchmode technology.

#### PRODUCT CODING

The product coding is derived as follows, taking the IC 230-12 108 as an example.

IC	Intelligent Charger
230	230Vac input
-12	12V nominal – suitable for charging 12V lead acid batteries

108 108W capacity unit

#### **RUGGED & COMPACT**

The chargers are enclosed in a rugged, anodised aluminium extrusion protected from dust, damp and impact to IP65. The units can be installed practically anywhere, on boats or vehicles, on road and off, at depots and garages.

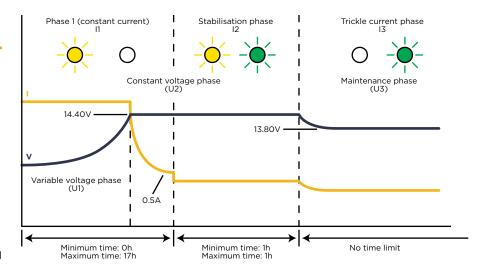


- 12V units are ideal for small vehicle applications such as cars, minibuses, small marine craft, caravans and motorhomes, and a variety of industrial uses.
- 24V units are ideal for heavy vehicle applications such as HGVs, fire service vehicles, larger marine craft, off road and forestry vehicles, and for use in depots and workshops.



# INTELLIGENT CHARGING SYSTEM

The Alfatronix IC Series is suitable for all types of lead acid batteries. Charging is through a 3 stage system. The first stage is the bulk charging phase. This state is indicated when the yellow LED is illuminated and continues through stage 2 of the process. When the current is below 10% of maximum output, the charger automatically adjusts to reduce the output voltage to reliably top up the battery. At this stage the green LED is illuminated indicating that the battery is fully charged. Should the voltage level fall below the nominal values during the maintenance stage, the charger will go back to step one and repeat the process.



# CHOOSE YOUR IC SERIES PRODUCT

Max Load	Nominal Voltage	Part Number	Size (mm)	Weight (g)
7A	12	IC230-12 108	184 x 87 x 45	1100
3A	24	IC230-24 108	184 x 87 x 45	1100
17A	12	IC230-12 240	235 x 87 x 58	1750
12A	24	IC230-24 300	235 x 87 x 58	1750

Input voltage range	180Vac - 270Vac
Input over voltage	285Vac
Output voltage (12V units)	13.5Vdc - 14.4Vdc according to charge cycle (STD 14.4)
Output voltage (24V units)	26.8Vdc - 29.0Vdc according to charge cycle (STD 28.8)
Power conversion efficiency	Typically 88 - 91%
Off load current	<2mA
Operating temperature	-30°C - +55°C
Storage temperature	-55°C - +85°C
Casework	Anodised aluminium, dust, water and impact protected to IP65
Connections	Input - IEC lead, Output - flying lead
Output indicators	Yellow and green LEDs according to cycle
Mounting method	By 4 screws
Safe area protection: Over current Over heat Transients Catastrophic failure	Current limited to maximum ratings of each model Internal control to reduce output in over temperature situations Protection both on input and output With fuse on output
Approvals	2014/30/EU The general EMC directive 2014/35/EU The low voltage directive 93/68/EEC The CE marking directive
Designed to	EN61204-3, EN60335-2-29, EN 55022B
Markings	CE



#### HARSH ENVIRONMENTS

These products offer the same great electrical characteristics as our PowerVerter and DD Series, but are provided in "Ruggedised" casings for use in harsh environments. using the well-known Ingress Protection System, the product range has been tested and subjected to demanding environmental conditions and awarded a rating of IP65. All Ruggesdised PowerVerters are enclosed in a durable aluminium extrusion. The low mass Surface Mount Technology components are also less prone to damage from vibration and shock, further increasing the reliability of the units.

### INNOVATIVE TECHNOLOGY

Utilising the same GORE-TEX® technology that is used in extreme outdoor clothing, the Ruggedised range is able to breathe freely, without compromising the water tight and dust tight seal. This free-flow of air ensures that the pressure remains equal inside and outside the unit thus allowing it to operate within a large temperature range and at varying altitudes safely.

### **FAST INSTALLATION**

All the products fit onto a "Click 'n' Fit" mounting clip which is fixed in three points allowing it to be mounted on uneven surfaces. It is easy to fit the clip into awkward places, then simply click the unit into position.

#### **ANTI-VIBRATION**

As well as being dust and water tight to IP65, the units are vibration resistant. They have an anti-vibration cable gland fitted into a hexagonal recess to prevent unwanted knocks from loosening it, so they can be fitted into rugged environments care-free.



### **ADDITIONAL FEATURES**

The RU range has the same features as the standard PV & DD range, but in addition, they also offer the following benefits:

- Dust, water and impact resistant to IP65.
- Breathable vent to prevent unwanted build up of pressure.
- · Anti-vibration cable gland.
- Supplied with 1m of cable as standard.

### **PRODUCT VARIANTS**

Many PowerVerter-RU and DD-RU Series products can be configured with alternative output voltages etc. for specialist applications. Please call our sales team to discuss your requirements.





# CHOOSE YOUR RU SERIES PRODUCT

Part Number	Power	Nominal Voltage	Dimensions	Weight
PV3s-RU	36W (3A) non-isolated	24Vdc input, 12Vdc output	86 x 91 x 52mm	325g
PV6s-RU	72W (6A) non-isolated	24Vdc input, 12Vdc output	108 x 91 x 52mm	370g
PV12s-RU	144W (12A) non-isolated	24Vdc input, 12Vdc output	146 x 91 x 52mm	505g
PV18s-RU	216W (18A) non-isolated	24Vdc input, 12Vdc output	186 x 91 x 52mm	820g
PV24s-RU	288W (24A) non-isolated	24Vdc input, 12Vdc output	186 x 91 x 52mm	835g
*PV50s-RU	600W (50A) non-isolated	24Vdc input, 12Vdc output	274 x 125 x 74mm	2340g
PV3i-RU	36W (3A) isolated	24Vdc input, 12Vdc output	108 x 91 x 52mm	390g
PV6i-RU	72W (6A) isolated	24Vdc input, 12Vdc output	146 x 91 x 52mm	510g
PV12i-RU	144W (12A) isolated	24Vdc input, 12Vdc output	186 x 91 x 52mm	690g
PV18i-RU	216W (18A) isolated	24Vdc input, 12Vdc output	236 x 91 x 52mm	1035g
PV24i-RU	288W (24A) isolated	24Vdc input, 12Vdc output	236 x 91 x 52mm	1050g
DDi 12-12 036-RU	36W (3A) isolated	12Vdc input, 12Vdc output	108 x 91 x 52mm	390g
DDi 12-12 072-RU	72W (6A) isolated	12Vdc input, 12Vdc output	146 x 91 x 52mm	505g
DDi 12-12 108-RU	108W (9A) isolated	12Vdc input, 12Vdc output	186 x 91 x 52mm	835g
DDi 24-24 072-RU	72W (3A) isolated	24Vdc input, 24Vdc output	146 x 91 x 52mm	540g
DDi 24-24 108-RU	108W (4.5A) isolated	24Vdc input, 24Vdc output	186 x 91 x 52mm	640g
DDi 24-24 168-RU	168W (7A) isolated	24Vdc input, 24Vdc output	236 x 91 x 52mm	880g
DD 12-24 072-RU	72W (3A) non-isolated	12Vdc input, 24Vdc output	108 x 91 x 52mm	400g
DD 12-24 168-RU	168W (7A) non-isolated	12Vdc input, 24Vdc output	186 x 91 x 52mm	740g
DD 12-24 240-RU	240W (10A) non-isolated	12Vdc input, 24Vdc output	236 x 91 x 52mm	920g
DD 12-24 400-RU	400W (16A) non-isolated	12Vdc input, 24Vdc output	221 x 125 x 74mm	2080g
DD 12-24 600-RU	600W (25A) non-isolated	12Vdc input, 24Vdc output	274 x 125 x 74mm	2340g
DD 48-12 072-RU	72W (6A) non-isolated	48Vdc input, 12Vdc output	108 x 91 x 52mm	360g
DD 48-12 108-RU	108W (9A) non-isolated	48Vdc input, 12Vdc output	146 x 91 x 52mm	460g
DDi 48-12 036-RU	36W (3A) isolated	48Vdc input, 12Vdc output	108 x 91 x 52mm	390g
DDi 48-12 072-RU	72W (6A) isolated	48Vdc input, 12Vdc output	146 x 91 x 52mm	510g

Other input and output voltage configurations are also available as special orders, please ask our sales team

	Lange and A Ton and Ton and		
Input voltage range	12Vdc, 24Vdc +/- 30%, 48Vdc -30% +25%		
Output voltage	13.6Vdc or 27.2Vdc +15% -20% at extremes of temperature, load, input tolerance etc.		
Intermittent output power	Continuous rating +25%, taken for maximum of 2 minutes followed by 8 minutes rest		
Transient voltage protection	Meets ISO7637-2 International standard for 24Vdc commercial vehicles		
Electrostatic voltage protection	Meets ISO10605, ISO14982, >8kV contact, 15kV discharge		
Output noise	<50mV pk-pk (100mV on 24V units) at continuous load. Meets CISPR25 and VDE0879-3		
Off load current (quiescent current)	<15mA (PowerVerter), <15mA (DD Series exc. 12-24), <100mA (DD Series 12-24 units)		
Power conversion efficiency	Typically: 90% for non-isolated units, 85% for isolated units * 95%		
Isolation	>400Vrms between input, output and case, on isolated products only		
Operating temperature	-25°C to +30°C de rate output current linearly from +30°C to 0A at +80°C		
Storage temperature	-25°C to +100°C		
Operating humidity	100%		
Casework	Anodised aluminium, glass filled polycarbonate, dust water and impact resistance to IP65		
Connections	4 wires (1m in length) stripped and tinned for individual connection		
Voltage drop in 1m supplied cable	60mV per amp @ 25°C on units with output current < 18A		
	10mV per amp @ 25°C on units with output current ≥ 18A		
Output indicator	Green LED adjacent to cable gland		
Mounting method	Click 'n' fit mounting clip, fitted separately using three hole fixture (see page 30) * 4 hole cradle		
Safe area protection: Over current	Limited by current sensing circuit		
Over heat	Limited by temperature sensing circuit		
Transients	Protected by filters and rugged component selection		
Catastrophic protection	Protected by internal input and output fuses		
Approvals	2014/30/EU The general EMC directive		
	Regulation 10 The automotive directive		
	93/68/EEC The CE marking directive		
Markings	CE and E marked		

### 'T' SHAPED MOUNTING CRADLE

Many Alfatronix products are installed using our 'T' shaped mounting cradle. This is manufactured from VO rated (self-extinguishing) glass filled polycarbonate material and exhibits excellent strength and durability characteristics. The three point design allows for flat installation, even on uneven surfaces and it is both quick and easy to install as the bracket itself can be used as a template for accurate drilling before being screwed firmly into position. The converter can be fully wired before being clipped securely onto the bracket. The clip design is entirely vibration proof and, as the body of the converter covers the screw heads, once installed it is virtually impossible for any of the screws to vibrate loose, a potential long term problem on a diesel vehicle.

This bracket is supplied as standard with all PowerVerter DC-DC converters up to 240W (24A), DD Series converters (up to 240W) and Brick in the lead AD Series mains power supplies.

1.

2.

3.







### **DIN RAIL MOUNTING CLIP**

The din rail mounting pack is sold separately as an alternative to the 'T' shaped bracket and is supplied in a pack of two. Please order part number: DIN RAIL CLIP Pack (2). These are compatible with all units supplied with a 'T' bracket (which should be discarded). For PV3s units, only one clip is sufficient. A pair of clips should be used for all other installations.

1

2.

3.







### **POWERTECTOR INSTALLATION METHODS**

Depending on the size of the units, the PowerTector battery guards use two different mounting methods.

For any units up to 20A, it is not necessary to drill into the vehicle chassis as these small, lightweight units can be wired in place, then simply tie-wrapped in position in a similar way as an in line fuse.

1. 2. 3





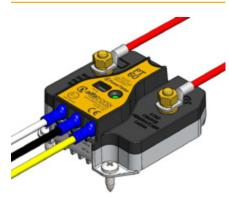


Units from 40-200A use a die cast aluminium body configured with three mounting holes. These are offset slightly from the heatsink structure to allow installation onto uneven surfaces and provide for airflow beneath the unit.

1. 2. 3.









### 'I' SHAPED MOUNTING CRADLE

This cradle is supplied as standard and used for the more powerful, heavier units from 400W upwards. Examples include DD 12-24 400, DD 12-24 600 and PV50s. It is manufactured from VO rated (self-extinguishing) glass filled polycarbonate material and exhibits excellent strength and durability characteristics. The four point design includes spacer washers to allow for flat installation, even on uneven surfaces and it is both quick and easy to install as the bracket itself can be used as a template for accurate drilling before being screwed firmly in position. The converter can be fully wired before being clipped securely onto the bracket. The clip design is entirely vibration proof and as the body of the converter covers the screw heads, once installed it is virtually impossible for any of the screws to vibrate loose, a potential long term problem on a diesel vehicle.

1. 2. 3.







